Original Article

Future of AR & VR in the Indian Education System

Brijmohan Daga¹, Aman Gadadare², Quincy Gonsalves³, Reeve D'Britto⁴, Seniya Tuscano⁵

1.23,45 Computers, Fr. Conceicao Rodrigues College of Engineering, Maharashtra, India

Received: 12 March 2023Revised: 23 April 2023Accepted: 07 May 2023Published: 23 May 2023

Abstract - The paper explores the field of augmented reality with a central focus on education. The Education system in India is a quite debatable topic of discussion. While some may feel good, others might have different opinions on the education system. In India, the traditional teaching and learning practices have not changed. Education should not be done for a great job; it should be done to learn practically and attain knowledge of the respective field. The role of education is very important in one's life as it builds our personality and career and helps mental growth.

Technology is one of the most popular inventions of mankind. It has greatly impacted our daily lives. The use of technology in education can be very helpful for children for better learning experiences. Technology integration in education is a common trend in many western nations, particularly in the United States, where the use of tablets has become a staple in the classroom.

This widespread implementation has facilitated a more advanced and efficient method of learning. Whereas in India, the traditional teaching and learning practices have not changed. The traditional education system in India is more about learning things by heart and less about practical knowledge and imagination. There is a need to provide better and improved education to children, who are the future of our country. A common occurrence in education is when students merely memorize theories without grasping their meaning. This is due to a lack of emphasis on comprehension before advancing to solving problems. These are the major drawbacks of the education system in India. The software used in the application are Vuforia and Unity 3D

Keywords - Augmented reality, Augmented reality in education, Vuforia.

1. Introduction

Students usually view science classes as abstract, needing a strong grasp of comprehension and visualization skills. Misunderstandings arise when students struggle to comprehend an idea fully. It is important to consider students' misconceptions since they may obstruct their understanding of scientific concepts and principles. Augmented reality is a huge real-world learning tool that adds to the fun of learning by showing content as 3D videos and images.

Both teachers and students will find it easier to understand the subject matter. Augmented reality has increased accessibility as it does not require special equipment and can be easily accessed on mobile devices. AR can help students achieve academic success and motivate them to learn. AR has magic. Our typical interactions with mobile apps and other visual graphic elements may change as a result of this.

A real-time the environment on the screen can augment computer graphics in augmented reality. In other words, through augmented reality (AR), you can view computer-generated items on your phone's screen by pointing the camera at the sky. In essence, it occurs in realtime as though being captured on camera. Using this approach, classes are more favorable and interactive for learning.

Knowing the fact that despite the world being threedimensional, we tend to prefer two-dimensional media for teaching. The efficiency and appeal of the teachinglearning process for students in real-world contexts are improved when instructional information is coupled with augmented reality (AR) technology. Incorporates aspects of ubiquitous computing, social & physical computing, and augmented reality. This media is quite distinctive since it combines the actual and virtual worlds as well as constant and implicit user control over the point-of-view and interactivity.

Augmented reality (AR) technology and related statistics oneducational applications are introduced in this paper. Suppose the pupils are given the resources necessary to visualize and engage with the material being taught. It can increase students' motivation to learn in the classroom. Because augmented reality is a visualization tool, it can be used in an educational context to achieve these goals. The main topics of this study are the usage of augmented reality as an interactive learning aid in various engineering education domains and its effects on student motivation in the classroom.

2. Problems in Teaching in the Current Education System

The current education system faces several problems that hinder the effectiveness of teaching and learning. These issues are widespread across all levels of education, from primary to higher education, and they impact both students and teachers. This essay will discuss some of the most prominent problems in the current education system and their impact on education. One of the major problems is the lack of resources available to teachers and students. Many schools, particularly in low-income areas, suffer from a shortage of funding, which leads to a lack of resources such as textbooks, technology, and adequate classroom space. In conclusion, the current education system is facing several significant problems that impact the quality of education and the ability of teachers and students to succeed.

Inadequate teacher training is another problem that affects the quality of education. It is the duty of educators to teach knowledge to pupils and support the growth of their analytical and problem-solving abilities, but they often receive insufficient training in these areas.

Moreover, many teachers are not provided with the resources they need to succeed, such as professional development opportunities and support from administrators.

The lack of diversity in the teaching workforce is anotherchallenge in the current education system. Students come from diverse backgrounds and have unique learning styles, and a diverse teaching workforce can help meet their needs. However, the teaching profession is not representative of the overall population, particularly with respect to race and ethnicity, which can result in students not seeing themselves represented in their teachers or curriculum.

With the existing system, the one-size-fits-all approach to schooling is another issue. Given that every student has a unique learning style, set of interests, and set of needs, an education designed to match every student may result in kids who lack interest in or motivation for studying. To address the needs of each student, teachers must be able to modify their teaching strategies., but the curriculum and standardized testing requirements often limit them.

Another difficulty in the current educational system is the pressure on teachers to cover a lot of content in a short period of time. Teachers are expected to cover an everincreasing amount of material, which can result in a lack of time for student engagement, hands-on learning experiences, and individualized attention. This can lead to students who are disengaged, disinterested, and unmotivated to learn.

In conclusion, the current video-based & traditional education system [10] is facing several significant

problems that impact the quality of education and the ability of teachers and students to succeed.

A one-size-fits-all approach to education, a lack of resources, a focus on standardized testing, inadequate teacher preparation, a lack of diversity in the teaching workforce, and the pressure on teachers to cover an increasing amount of material in a constrained amount of time are some of these problems. To address these problems and improve the quality of education, policymakers and educators must work together to find solutions that prioritize student needs and supportteachers.

2.1. So, the Question now is, what can we do to Change it? How can AR/VR Help in Improving the Education System?

One of the ways that AR and VR can improve education is by increasing student engagement[10][13]. These technologies have the ability to make learning experiences more interactive and engaging, which canhelp to keep students interested and motivated. For instance, AR can be used to create interactive textbooks that students can use to learn about differentsubjects. With AR, students can point their smartphone or tablet at a page in the textbook and see images, videos, and animations appear, making the learning experience much more engaging. Similar to this, students can go on virtual field trips to study about various historical occurrences or natural phenomena.

AR and VR can improve the educational system by providing a more personalized learning experience. Many students may find the traditional one-size-fits-allmethod of education to be constricting, especially those with different learning styles or skills[14][15]. Yet, teachers can design individualized learning experiences that address the specific needs of each student using AR and VR technologies. For instance, AR can be used to develop individualized learning preferences of each student, by doing this, teachers can make sure that their pupils are learning everything possible and moving forward at a pace that is convenient for them.

Moreover, AR and VR can be used to give students interactive learning opportunities that are challenging to recreate in a typical classroom setting. For instance, virtual reality (VR) can be utilized to build labs that students can use to conduct experiments and simulations in STEM-related courses[15]. Students can interact with virtual tools, conduct virtual experiments, and evaluate the outcomes in a secure setting using VR. This may give students access to practical learning opportunities that are not feasible in a typical classroom.

Additionally, AR and VR can also be used to enhance language and cultural studies by providing students with immersive language-learning experiences. For instance, virtual reality technology can be utilized to build simulations of other cultures, allowing studentsto explore different countries, cultures, and traditions without leaving the classroom. This can help increase students' understanding and appreciation of different cultures and provide them with a more comprehensive and diverse educational experience.

Another way that augmented reality and virtual reality can enhance the educational system is by providing teachers with new and innovative tools to enhance their teaching practices. For instance, virtual reality (VR) can be used to construct simulations of many cultures, enabling students to learn about various nations, cultures, and traditions without leaving the classroom. Teachers can also use these technologies to create virtual classrooms where students can participate in real-time lessons and discussions, even if they are not physically present in the classroom. This can help break down education barriers and provide students with more opportunities to learn and grow.

Moreover, AR and VR can also help to reduce the costs associated with education by providing students with access to online simulations and tools that would be expensive or challenging to recreate in a typical classroom[10]. In addition, virtual simulations of intricate machinery or procedures, like the human body or a manufacturing facility, can be made using VR.

2.1.1. How can AR Help in Education?

One of the ways that AR can improve education is by increasing student engagement. AR technology has the ability to make learning experiences more interactive and engaging, which can help to keep students interested and motivated[35]. As an illustration, augmented reality (AR) can be utilized to developinteractive textbooks that students can use to learn about various subjects. With AR, students can point their smartphone or tablet at a page in the textbook and see images, videos, and animations appear, making the learning experience much more engaging. This can help increase students' understanding and retention of information and make learning moreenjoyable for them.

Another way that AR can help improve education is by providing a more personalized learning experience. Many students, especially those with various learning styles or abilities, may find the conventional one-size-fits-all approach to education confining. With AR technology, however, teachers can design individualized lessons tailored to each student's needs. For instance, AR can be used to develop individualized lesson plans that are catered to the speed and learning preferences of each student. By doing this, teachers can make sure that students are learning everything possible and moving along at a rate that is appropriate for them.

Moreover, AR can be utilized to give students practical learning opportunities that would normally be impossible to reproduce in a conventional classroom environment. For instance, AR can be used to develop digital representations of intricate machinery or procedures, such as the human body or a manufacturing facility, that would be expensive or challenging to replicate in the real world. Using AR, students may engage with these simulations in real-time, giving them a chance to investigate and comprehend intricate systems and procedures in a secure setting.

Additionally, it can also help to enhance language and cultural studies by providing students with immersive language-learning experiences. As an illustration, augmented reality (AR) can be utilized to develop interactive language games that students can use to hone their language abilities. Students can utilize augmented reality to practice listening and speaking in a virtual environment, which can make them more certain and proficient speakers. Virtual tours of several nations can be made with AR, giving students the opportunity to learn about their cultures, customs, and landmarks without ever leaving the classroom.

Another way AR helps is by providing teachers with new and innovative tools to enhance their teaching practices. For example, AR can be used to create interactive lesson plans, simulations, and games that can help to increase student engagement and motivation[35]. Teachers can also use AR to create virtual classrooms where students can participate in real-time lessons and discussions, even if they are not physically present in the classroom. This can help break down education barriers and provide students with more opportunities to learn and grow.

Moreover, AR can also help to reduce the costs associated with education by providing students with access to virtual resources simulations that are too costly or complex to be replicated in a conventional classroom. For instance, using AR to construct virtual models of intricate machinery or procedures, such as the human body or a manufacturing plant, would be costly to recreate in the physical world. By giving students access to these online materials, AR can assist in lowering the price of education while giving kids more chances to study and develop.

In conclusion, by giving students access to fresh and inventive methods, augmented reality technology has the potential to improve the educational system significantly.

3. Objectives

3.1. Creating A Swift & Effective Learning System

Through rich viewpoints and immersion, students can learn through education in augmented reality. The audio format of detailed knowledge about a subject provided by speech technology interests students. Inessence, this idea of e-learning using augmented reality focuses on the fundamental idea of gathering data from individuals.

3.2. Immersive Practical Learning

One can receive professional training with the use of augmented reality. Imagine gaining knowledge of how to prepare food or operate a space shuttle without putting human lives in danger or spending a lot of money.

3.3. Engaging Students

Training gadgets and gamification of AR can improve scholar attitudes. It enhances teamwork and capacities at the same time as gaining knowledge of engaging, fun, and handy. Moreover, it gives numerous alternatives to inject unparalleled involvement through a pc- generated environment, thereby lessening the pressure of instructions. Students that participate in online gaining knowledge get an improved place where they'll have a look at concepts in motion. Businesses rent professional AR builders to create those packages.

4. Proposed Method

4.1. Augmented Reality

It is a technology that enhances the real world with digital information and virtual objects. It uses cameras, sensors, and software algorithms to superimpose digital information on the real-world environment. AR is designed to blend the virtual and real worlds seamlessly, creating an immersive experience for the user. Simply put, augmented reality (AR) augments the real world with digital content like 3D models[34], text, photos, videos, or noises. With a device like a smartphone, tablet, or AR glasses, one can access this data. One can access this data using a gadget like a smartphone, tablet, or AR glasses. Augmented reality technology has the potential to change the way we live, work, and play by giving us new and exciting ways to interact with the world around us.

The fundamental attraction of augmented reality is how it incorporates digital aspects into a person's perspective of the actual world, not simply as a means of displaying information but also by including immersive experiences that seem to be a natural part of the environment. One of the first AR systems to offer this form of mixed reality experience in the early 1990s was the Virtual Fittings system, which was created at the Armstrong Laboratories of the U.S. Air Force in 1992. With its introduction to the gaming and entertainment industries, augmented reality has found use in various business areas, including education, communication, healthcare, and entertainment. A mobile device or markerless AR technology can be used to scan or view images in augmented reality for educational purposes.

Augmented reality involves augmenting The way a person sees the world with digital information, creating an immersive experience where the digital elements blend seamlessly into their environment. AR technology, which includes computer vision and AR cameras in mobile devices, enables the interaction and manipulation of information about the real world. Real-time and contextual displays of virtual information are possible with augmented reality. The technology has the potential to enhance knowledge gathering and sharing have applications in various industries, including entertainment, education, and medicine. By combining augmented reality with heads-up displays, users can obtain perceptual and extra information, such as scores, over a live video feed of a sporting game.

In conclusion, augmented reality (AR) is a technology that adds digital information and virtual objects to the actual world. It has a wide range of applications and aims to provide users with a dynamic and engaging experience. As technology advances, augmented reality (AR) will likely become more and more a part of our daily life.

4.2. Virtual Reality

Virtual Reality (VR), a fully immersive digital experience that replaces the real environment with a simulation, is different from augmented reality (AR). A display or headgear is needed in VR to produce an immersive experience. Contrarily, AR aims to improve the actual world, not to supplant it. There are several uses for augmented reality, including in education, entertainment, marketing, and industrial design. AR can be utilized in the classroom to design interactive and interesting learning experiences.

Virtual reality (VR) is a technology that allows users to experience an immersive, computer-generated environment that feels like a real physical space. Using a combination of headsets, sensors, and other equipment, VR can transport users to various simulated environments, from the depths of the ocean to the surface of Mars.

At the heart of VR is the concept of presence, orthe feeling of actually being present in the virtual world. This is achieved through a combination of visual, auditory, and sometimes even haptic (touch-based) feedback that is synchronized with the user's movements and actions. For example, if a user turns their head to the left in the real world, the VR system will respond by changing the user's view in the virtual world to reflect that movement.

The origins of VR can be traced back to the 1960s when a group of computer scientists and engineers began experimenting with early versions of head-mounted displays and other technologies. However, it wasn't until the 1990s that VR began to gain wider attention, with the release of commercial VR systems such as the Virtuality arcade machine and the Nintendo Virtual Boy.

Today, VR has a wide range of applications in fields such as entertainment, education, healthcare, and more. In the entertainment industry, VR is used to create immersive gaming experiences that allow players to interact with virtual worlds in new and exciting ways. VR is also being used to create immersive films and videos, allowing viewers to experience stories more engagingly and interactively. In the education sector, VR is used to create immersive learning experiences that allow students to explore complex concepts and environments more engaging and interactively. For example, medical students can use VR to simulate surgical procedures, while history students can use VR to explore historical sites and events.

Students can use augmented reality (AR) to depict difficult scientific ideas, for instance, the human body's anatomy or the solar system's operation. AR can be utilized to make immersive games and experiences in the entertainment industry, such as escape rooms or treasure hunts.

VR has the potential to revolutionize the way we interact with technology and experience the world around us. As technology improves and becomes more accessible, we can expect to see VR being used increasingly diverse and innovatively, from new forms of entertainment to groundbreaking medical treatments.

Some of the Key Components of a VR Application include 4.2.1. Head-Mounted Display (HMD)

This is the primary component of a VR system, and it is what users wear on their heads to view the virtual environment. HMDs typically include one or more displays, lenses, and other sensors that track the user's movements and adjust the view of the virtual environment accordingly.

4.2.2. Controllers

In many VR applications, users interact with the virtual environment using specialized controllers designed to simulate real-world objects. For example, a VR game might use a controller that looks like a sword or a gun, while a VR design application might use controllers that look like pencils or brushes.

4.2.3. Tracking Systems

To create a sense of presence, VR applications use tracking systems that monitor the user's movements and adjust the view of the virtual environment accordingly. These tracking systems can be based on various technologies, including infrared sensors, cameras, or laserbased systems.

4.2.4. Audio System

A VR application's audio system is responsible for creating a sense of spatial awareness and immersiveness. This is typically done through the use of surround-sound speakers or specialized headphones that provide users with a 3D audio experience.

4.3. Types of Augmented Reality

4.3.1. Marker Based Augmented Reality

Marker-based AR uses specific images or symbols as triggers for augmented reality experiences. When the camera of a smartphone or tablet recognizes the marker, it overlays digital information on top of the physical image. This type of AR is often used for product demonstrations, product visualization, and for providing additional information about a physical object.

4.3.2. Markerless Augmented Reality

Marker-less AR operates without needing a visual marker to trigger the augmented experience. Instead, it utilizes a device's camera, GPS, accelerometer, and other positional information to detect the position and orientation of objects in the real world and overlay digital content onto them

Types of Markerless Augmented Reality

Overlay AR

With overlay marker-less augmented reality, a virtual image that has been upgraded takes the place of the object's original view and offers various views of the same object. The Notch Configurator, which enables customers to alter the appearance of a 3D product model and visualize it in their own area, is an illustration of this technology.

Contour-Based AR

Simultaneous localization and mapping (SLAM) are used in contour-based AR to imitate realistic human contact and outline the contours of objects. This kind of AR can be utilized to create a driving safety application, such as for dark, bad weather, or other low-visibility driving situations.

4.3.3. Projection-Based Augmented Reality

In projection-based AR, 3D pictures are created by projecting light onto a flat surface, and simultaneous localization and mapping (SLAM) are used to detect user contact. This type of markerless AR can be used for both practical business applications and entertaining purposes, creating holograms, for instance. It uses projectors to display digital information on physical surfaces. This kind of AR can be applied in a range of contexts, such as museums, trade exhibits, and business events. In public places like malls and airports, it can also be utilized to make interactive displays.

For example, a museum might use projection-based AR to create interactive displays that allow visitors to learn about the exhibits in a more engaging way. By projecting digital information onto physical surfaces, such as walls and floors, the museum can create an immersive experience that brings the exhibits to life.

4.3.4. Location-Based Augmented Reality

In location-based AR, the virtual material is connected to a specific location in the real world. The technology maps the physical environment and establishes visual markers in the surroundings. When your device matches the mapped location, it adds digital images on top of the real-world view. The most well-known instance of augmented reality that is location-based is the popular mobile game Pokémon GO.

4.3.5. Superimposition-based AR

Superimposition-based augmented reality (AR) uses a smartphone or tablet's camera to capture the real world before overlaying digital data on top of it in real-time. In this case, AR is often used for navigation, product demonstrations, and for providing additional information about a physical object.

For example, a home improvement store might use superimposition-based AR to help customers visualize how different products would look in their homes. By holding up their smartphone or tablet to a physical space, customers can see how different paint colors, flooring options, and furniture arrangements would look in the space, making it easier for them to make informed decisions.

4.3.6. Recognition-based AR

Recognition-based AR uses image recognition technology to deliver augmented reality experiences. This type of AR is often used for product demonstrations, product visualization, and for providing additional information about a physical object.

For example, a cosmetic company might use recognition-based AR to help customers try on different makeup products. By holding up their smartphone or tablet to their face, customers can see how different makeup products would look on them, allowing them to make more informed purchasing decisions. Recognition-based AR can also be used in other industries, such as automotive and home improvement, to help customers visualize how different products would look in their physical environment.

4.4. Marker-based AR

Marker-based Augmented Reality (AR) is a technology that uses a visual marker or a pattern, such as a QR code, to trigger the display of computer-generated content over a real-world object.

The marker serves as a reference point for the AR system to understand the user's perspective and position in the physical world. When the AR software detects the marker through a camera, the system overlays digital content, such as images, videos, or 3D models[3] etc., on top of the marker and the surrounding environment.

This creates an illusion that the digital content is part of the real world, and users can interact with it by moving the marker or using other input devices like a smartphone or a tablet. Marker-based AR is commonly used in advertising, entertainment, education, and gaming to create interactive and immersive user experiences.

It, also known as fiducial markers, triggers a computer-generated image or animation in the real world. In simple terms, it works by using a camera to capture an

image of a marker, which is then processed by software to determine the marker's position and orientation in the real world. This information is then used to overlay a digital image or animation onto the marker's surface, creating the illusion of an augmented reality experience.

The marker itself is a small, usually square or rectangular, image designed to be easily recognizable by computer software. The marker can be printed out or displayed on a screen, such as a smartphone or tablet. When the camera detects the marker, it sends the image to the AR software, which analyzes the marker's unique pattern and uses it to calculate its position and orientation in three-dimensional space.

Once the marker's position is determined, the AR software can overlay a digital image or animation onto the marker's surface. This is done by using a technique called projection mapping, which involves matching the virtual object's position, size, and orientation to that of the marker.

For example, imagine you have a printed marker for a basketball court. When you point your smartphone camera at the marker, the AR software recognizes it andoverlays a 3D image of a basketball hoop and ball onto the marker's surface. As you move your camera around the marker, the digital image moves with it, giving the illusion of a 3D object existing in the real world.

Marker-based AR has many practical applications, including advertising, gaming, education, and training. For instance, a company might use AR to create an Interactive advertisement that allows customers to see a product in 3D or provides additional information when a marker is scanned. In education, AR can be used to create interactive learning experiences, such as virtual science experiments or historical reenactments.

One of the primary advantages of marker-based AR is that it is relatively easy to implement on any framework [19]. The technology requires only a camera, a marker, and AR software. Additionally, the markers are simple to create, and the AR software can quickly recognize and track them, making it a cost-effective way to create augmented reality experiences.

In conclusion, marker-based AR is a simple yet powerful technology that uses visual markers to create interactive, 3D augmented reality experiences. By using projection mapping and a camera to track the marker's position and orientation, AR software can overlay digital images and animations onto the real world, creating a seamless and engaging experience. Although it has some limitations, such as the need for markers and susceptibility to environmental factors, marker-based AR has many practical applications and is a cost-effective way to create compelling augmented reality experiences.

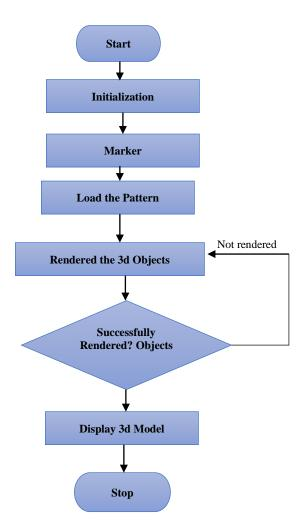


Fig. 1 Working of marker based AR application

Uses of Marker based AR

Marker-based AR is used in various applications, including product demonstrations, museum exhibits, and educational games. The basic working of marker-based AR applications can be broken down into several key steps:

Image Capture: The first step in marker-based AR is to capture an image of the marker using a mobile device's camera. This image is then passed to the AR application for processing.

Image Recognition: The AR application recognises the marker in the image using image recognition methods. This procedure usually entails looking through the image for distinguishing elements that match the particular pattern of the marker. The AR application can then determine the marker's location and orientation in the actual world once it has been discovered.

Virtual Object Placement: The AR application can then accurately put virtual objects in the actual environment by using the marker's position and orientation as a guide. The virtual object is often projected to accomplish this. Object Interaction: Users of the AR application may be able to rotate or scale the virtual items as well as engage with them in other ways. Touch movements like pinch-to-zoom and swipe-to-rotate can be used for this, as well as traditional controls like buttons or sliders.

Display: The final step in marker-based AR is to display the augmented reality experience to the user. This is typically done by rendering the virtual objects and the real-world image in a single, combined view, which is then displayed on the mobile device's screen.

Marker-based augmented reality (AR) applications are computer programs that use AR technology to create interactive, educational experiences for users. These applications work by overlaying digital information onto physical markers, such as images or patterns, which are detected by a camera on a mobile device or other ARenabled device.

How Marker-based AR can be used in Education Sector

The education sector is one area where marker-based AR applications can be particularly useful. By integrating AR technology into educational materials, teachers and educators can create immersive, interactive learning experiences that engage students and help them to better understand complex concepts.

Some examples of how marker-based AR can be used in education include:

Interactive Textbooks: By including AR markers in textbooks or other printed materials, students can use their mobile devices to access additional information, such as videos, animations, or interactive simulations. For example, a history textbook might include an AR marker that, when scanned, brings up a virtual tour of a historical site or monument.

3D Models and Simulations: AR can be used to create 3D models and simulations that allow students to interact with complex concepts in a more intuitive and engaging way. For example, a science textbook might include an AR marker that, when scanned, brings up a 3D model of the object[5] that students can manipulate and explore.

Language Learning: AR can be used to create interactive language-learning experiences that allow students to practice their language skills in a more immersive and engaging way. For example, a languagelearning app might include AR markers that, when scanned, bring up virtual objects or characters that students can interact with and practice speaking with.

Field Trips and Tours: AR can be used to enhance field trips and tours by providing students with additional information and interactive experiences. For example, a museum might include AR markers that, when scanned, bring up information about a particular exhibit or artifact, or provide virtual tours of historical sites or landmarks. In conclusion, marker-based AR applications can be a powerful tool for enhancing the educational experience by creating immersive, interactive learning experiences that engage and inspire students. By following the stepsoutlined above, educators can create marker-based AR applications that are tailored to their specific needs and objectives, and that help to make learning more engaging, effective, and fun.

Vuforia SDK

For this project, we have used the Vuforia SDK, which allows audio and animation to begin when a user points their device at the targeted photos. All of the targeted images are kept in the database and connected to their 3D models and audio.

A popular software development kit (SDK) for developing augmented reality (AR) applications is called Vuforia. For developers, it offers a collection of Features[10] and tools that make it simple to create AR experiences for a variety of platforms, including mobile phones, smart glasses, and head-mounted displays.

One of the key features of Vuforia is its ability to track multiple markers at once, allowing developers to create AR experiences that are more complex and engaging. For example, a single AR experience might use multiple markers to create an interactive game or simulation. The actual world, not to supplant it. There another key feature of Vuforia is its image recognition capabilities, which go beyond simple marker tracking. Vuforia can also recognize and track specific objects, such as products or landmarks, using its Object Recognition feature. This allows developers to create AR experiences that are triggered by the recognition of specific objects in the real world, rather than just markers.

The SDK gives developers access to a variety of tools for making these experiences, including a Unity3D plugin that makes it simpler for programmers to generate AR experiences using the well-known game engine. Several sectors, including retail, education, marketing, and entertainment, heavily rely on Vuforia. Vuforia, for instance, can be utilized in the retail industry to give clients an interactive shopping experience so they can visualize things in their homes before making a purchase. Vuforia can be used in education to develop engaging learning experiences that bring concepts to life in the classroom\

Integrated Audio

Integrating audio into an educational augmented reality (AR) application can be a powerful tool for enhancing the learning experience. Audio can provide a multi-sensory learning experience that engages learners in a way that text or images alone cannot. In this section, we will discuss some of the benefits of integrating audio into educational AR applications. Provides Accessibility: Audio can be particularly helpful for learners with disabilities, such as visual impairments. By providing audio descriptions or feedback, learners with disabilities can more fully participate in the learning experience.

Improves Language Learning: Audio can be particularly helpful for language learners, as it can provide a more immersive and natural way to learn a new language. By providing audio cues, feedback, and pronunciation guides, learners can improve their listening and speaking skills in a more interactive and engaging way.

Creates a Multi-Sensory Learning Experience: By integrating audio with visuals, educational AR applications can create a multi-sensory learning experience that engages learners in a more holistic way. This can help to improve the overall learning experience and help learners to better retain key concepts.

In conclusion, integrating audio into educational AR applications can be a powerful tool for enhancing the learning experience. By providing audio cues, feedback, and explanations, learners can be more fully engaged in the learning process and better retain key concepts. Additionally, audio can support different learning styles, provide accessibility for learners with disabilities, and create a more immersive and engaging learning experience.

Enhances Engagement and Retention: Audio can be used to create a more immersive learning experience that engages learners and helps them to better retain information. By providing audio cues or feedback, learners can be more fully engaged in the learning experience, which can help to improve their retention ofkey concepts.

Supports Different Learning Styles: People have different learning styles, and audio can be particularly beneficial for learners who prefer auditory learning. By providing audio explanations or narration, learners can better understand complex concepts and better remember what they have learned.

5. Proposed System

The proposed project is an AR application. It's a Marker based AR app in which there is a target image. Users have to point their device toward a target image. As soon as the app catches the target image it will show the 3d animated images to the user.

Along with it audio has been integrated which will play on the loop when the target image is detected. The audio will stop when the user moves the device from the target image.

The project is built in unity with the help of Vuforia SDK. In which the targeted images have been created by us in the Vuforia database and used in unity with the license key.

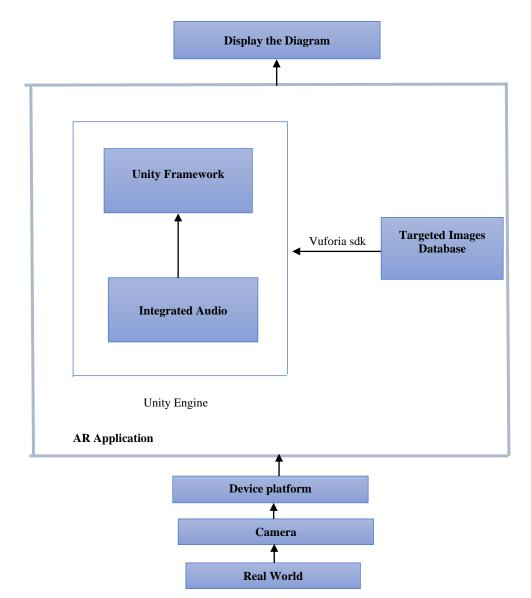


Fig. 2 Architecture of proposed system (AR Application)

6. Results

The proposed project is an AR application. The AR application was developed using the Unity game engine.

It's a Marker based AR app in which there is a target image. Users have to point their device towards a target image. As soon as the app catches the target image.

The AR application developed for this study included 3D models and interactive animations, as well as text and audio prompts to guide students through the learning process.

The app will show the 3d view of the objects along with it the audio will also start playing as it's the markerbased AR application u have to point out the device towards the target image If remove the focus the audio will stop.

The AR-based learning condition resulted in a improvement

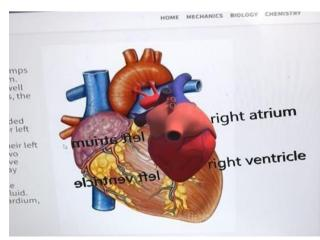


Fig. 3 Heart simulation

This is the output simulation of the targeted image in which the 3d image with simulation will be appear along with the integrated audio which explain the heart system and its functions.

7. Discussion

This study emphasizes the potential of augmented reality (AR) as an efficient tool for boosting student learning in science when compared to prior research on AR in education. The results lend credence to the idea that AR might produce an immersive and dynamic learning environment that can boost student engagement and their comprehension of intricate scientific ideas.

The implications of this study are significant for the field of education and AR. Our findings suggest that AR has the potential to revolutionize science education by enhancing student engagement and understanding. It is recommended by us that teachers, researchers, and policymakers explore the use of AR in their own contexts to determine its effectiveness and potential impact on student learningoutcomes.

Another area for future research is the development of more advanced AR applications that incorporate machine learning or other advanced technologies to personalize the learning experience for individual students.

8. Conclusion

In conclusion, AR technology has revolutionized the way we perceive education, providing a new and exciting approach to learning. It has the capacity of providing immersive and interactive simulations and visualizations of abstract topics, it may improve the educational experience and make it more participatory and engaging.

Moreover, AR technology can also provide an equal educational opportunity for all students, regardless of their geographic location or socioeconomic status.

The capacity of augmented reality (AR) in education to bring intangible concepts to life is one of its most important benefits. By using AR technology, students can visualize and interact with complex theories and ideas, helping them to better understand and retain information. For instance, AR can help students better understand scientific concepts like human anatomy, physics, and biology by providing them with a 3D representation of these concepts. Additionally, AR can also help students understand historical events[1], architecture, and art by offering a virtual tour of these sites, which can be more engaging and memorable than reading about them from a textbook.

Another benefit of AR in education is that it can make learning more accessible to students with diverse learning needs. For instance, AR can provide visual aids for students with visual impairments, and it can also provide audio descriptions for students with hearing impairments, making the learning experience more inclusive. AR can also provide an interactive and engaging learning experience for students with ADHD, who may struggle to stay focused in a traditional classroom setting.

Moreover, AR technology can also improve the educational experience for students who may not have access to high-quality educational resources. With AR, students in rural or underdeveloped areas can access digital educational materials and participate in interactive learning experiences that they would otherwise not have access to. AR technology can also help to bridge the digital divide, by providing students with access to technology that they may not have at home.

In summary, augmented reality technology has the potential to revolutionize how we approach education. It can deliver an engaged and interesting learning experience, enhancing accessibility and inclusivity for all students in the educational process. Seeing even more cutting-edge and captivating educational applications of AR in the future can be anticipated as the technology progresses. By embracing AR technology in education, a more engaging, inclusive, and accessible learning environment can be created for all students, and help to prepare them for the future.

References

- B. S. Daga, A. A. Ghatol, and A. B. Daga, "Video Events Extraction Based On Mixed Feature Modeling," *International Journal of Computer Applications*, vol. 157, no. 10, pp. 22-29, 2017. [CrossRef] [Google Scholar] [Publisher Link]
- [2] W.Barfield, and J. Lee, "Towards Mixed Reality: Combining Virtual Reality and the Real World," *Proceedings of the ACMSymposium on Interactive 3D Graphics*, pp. 55-62, 1997.
- [3] B. S. Daga, A. A. Ghatol, and V. M. Thakare, "Silhouette Based Human Fall Detection Using Multimodal Classifiers For Content Based Video Retrieval Systems," *International Conference on Intelligent Computing, Instrumentation and Control Technologies*, 2017. [CrossRef] [Google Scholar] [Publisher Link]
- [4] William R. Sherman, and Alan B. Craig, *Understanding Virtual Reality: Interface, Application, and Design*, Morgan Kaufmann, 2003. [Google Scholar] [Publisher Link]
- [5] B. S. Daga, A. A. Ghatol, (2016, December). "Multicue Optimized Object Detection for Automatic Video Event Extraction," *Indian Journal of Science and Technology*, vo. 9, no. 47, pp. 1-11, 2016.
- [6] S.Kalpakha, G.Kalaiselvan, and T.Aravindh Krishna, "Innovative Digital Customer Engagement and Experience in Car Retail using Augmented and Virtual Reality," SSRG International Journal of Computer Science and Engineering, vol. 5, no. 12, pp. 18-23, 2018. [CrossRef] [Publisher Link]
- [7] J. Traxler, "An Overview of Augmented Reality in Education: Opportunities and Challenges," 2011.
- [8] C. Liu et al., "Augmented Reality in Education: A Theoretical Overview and Empirical Study," 2012.

- [9] J. Kim, "A Study on the Effectiveness of Augmented Reality in Education," 2013.
- [10] B. S. Daga, A. A. Ghatol, and V.M. Thakare, "Semantic Enriched Lecture Video Retrieval System Using Feature Mixture and Hybrid Classification," *Advances in Image and Video Processing*, vol. 5, no. 3, pp. 2054-7414, 2017. [CrossRef] [Google Scholar] [Publisher Link]
- [11] J. Molka- Danielsen, "The Potential of Augmented Reality in Improving the Quality of Education," 2014.
- [12] K. O'Halloran, "An Analysis of the Use of Augmented Reality in Education," 2015.
- [13] B. S.Daga, and A.A. Ghatol, "Detection of Objects and Activities in Videos Using Spatial Relations and Ontology Based Approach in Video Database System," *International Journal of Advances in Engineering and Technology*, vol. 9, no. 6, pp. 640-650, 2016. [Google Scholar] [Publisher Link]
- [14] C. Rose, W. Chen, and A. Meky, "The Impact of Augmented Reality on Student Learning in K-12 Education," 2015.
- [15] Nor Farhah Saidin et al., "A Review of Research on Augmented Reality in Education: Advantages and Applications," *International Education Studies*, vol. 8, no. 13, 2015. [CrossRef] [Google Scholar] [Publisher Link]
- [16] Siti Nurulain Mohd Rum, and Braxton Isaiah Boilis, "Sign Language Communication through Augmented Reality and Speech Recognition (LEARNSIGN)" *International Journal of Engineering Trends and Technology*, vol. 69, no. 4, pp. 125-130, 2021. [CrossRef] [Google Scholar] [Publisher Link]
- [17] W. Chen, "Using Augmented Reality to Enhance Student Engagement in Classroom Learning," 2016.
- [18] M. Barcellos, and J. Oliveira, "A Systematic Review of Augmented Reality in Education," 2017.
- [19] B. S. Daga, A Bhute, A Ghatol, "Implementation of Parallel Image Processing Using NVIDIA GPU Framework," *Communications in Computer and Information Science*, Springer-Verlag Berlin Heidelberg, vol. 125, pp. 457-464, 2011. [CrossRef] [Google Scholar] [Publisher Link]
- [20] Q. Wang et al., "The Effectiveness of Augmented Reality in Improving Learning Outcomes: A Meta- Analysis," 2017.
- [21] Mustafa Sirakaya, and Didem Alsancak Sirakaya, "Trends in Educational Augmented Reality Studies: A Systematic Review," Malaysian Online Journal of Educational Technology, vol. 6, no. 2, pp. 60-74, 2018. [CrossRef] [Publisher Link]
- [22] H. Kim, "Exploring the Effectiveness of Augmented Reality in Mathematics Education," 2018.
- [23] R. K. Singh, and M. Tripathi, "Augmented Reality for Enhancing Learning in Science and Technology," vol. 58, no. 1, 2018.
- [24] A. C. Khandagale, and S. D. Lokhande, "Design and Development of an Augmented Reality Based Educational Game for Children," vol. 59, no. 3, 2018.
- [25] S. K. Raut, and S. R. Pande, "A Survey on Augmented Reality Technologies for Education and Training," vol. 59, no. 6, 2018.
- [26] K. B. Koirala, and N. Shrestha, "The Use of Augmented Reality in Education: A Review of Recent Research," vol. 61, no. 4, 2019.
- [27] A. K. Roy, and S. Bhattacharya, "Augmented Reality Based Educational Tools: A Review," vol. 62, no. 3, 2020.
- [28] Luis Allcca-Alarcó et al., "Augmented Reality as an Option to Enhance the Tourism Experience A Review," International Journal of Engineering Trends and Technology, vol. 71, no. 4, pp. 190-202, 2023. [CrossRef] [Publisher Link]
- [29] P. B. Ram, and R. R. Rajalaxmi, "Impact of Augmented Reality Technology in Education: A Review of Recent Research," vol. 63, no. 3, 2021.
- [30] Y. Zhang, and W. Chen, "Using Augmented Reality to Enhance Critical Thinking Skills in Science Education," 2019.
- [31] M. Parrish, and R. Blomeyer, "Augmented Reality in the Classroom: An Exploratory Study of Teacher Perceptions," 2020.
- [32] M. C. Lin, R. Y. Shih, and Y. S. Chen, "The Effects of Augmented Reality-Based Instruction on Students' Learning Motivation and Achievement," Computers & Education, vol. 149, p. 103766, 2020.
- [33] S. S. Das, and S. K. Dutta, "The Use of Augmented Reality in Medical Education: A Review," vol. 64, no. 5, 2021.
- [34] B. S. Daga, "Content Based Video Retrieval Using Color Feature: An Integration Approach," Communications in Computer and Information Science, Springer-Verlag Berlin Heidelberg, vol 361, pp. 609-619, 2013. [CrossRef] [Google Scholar] [Publisher Link]
- [35] B. S. Daga, A. A. Ghatol, and V.M. Thakare, "Facial Semantic Recognition Method for Content Based Video Retrieval Systems," International Journal of Emerging Trends and Technology in Computer Science, vol. 6, no. 1, 2017.
- [36] R. K. Jana, and D. Chakraborty, "Design and Development of an Augmented Reality Application for Teaching Physics Concepts," vol. 62, no. 5, 2020.